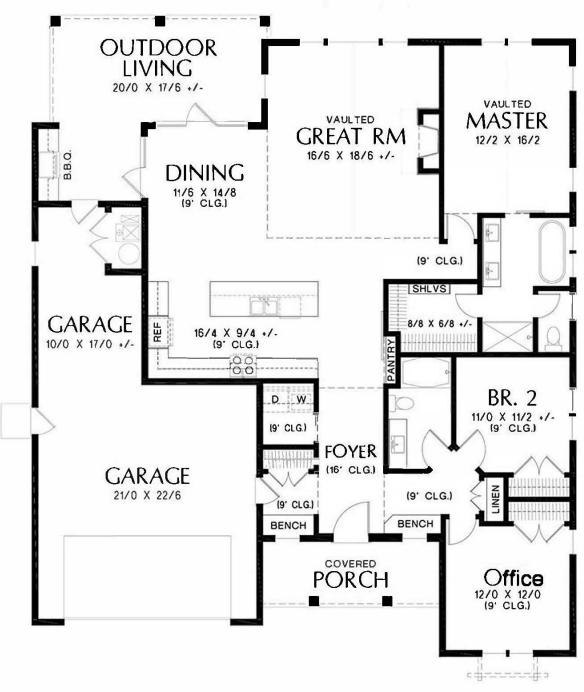


Front Elevation Plan Units 1,8 &10



Rear Elevation Units 1,8 &10



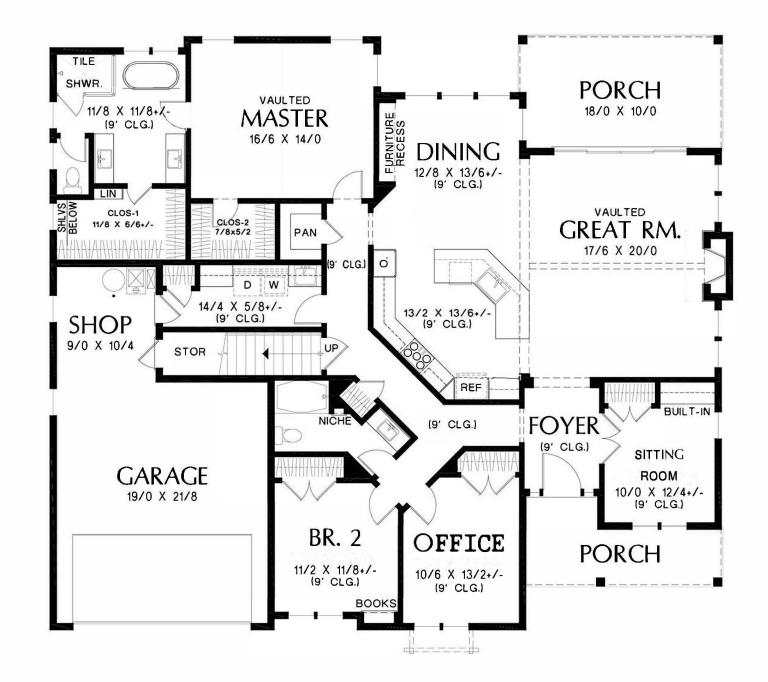




Front elevation Units 5,6,7 &11



Rear elevation units 5,6,7 &11






Front7234 A This plan will be modified to fit a 35' x 65' footprint. Units 2,3 & 4



Sample Planting with fence for Area 1



Sample Planting for Area behind mailboxes Area#2



Sample planting for areas 3 & 4

## Street lined with Autumn blaze maple

Product	Details
---------	---------

Soil Type	Adaptable Well Drained
Sunlight	Full, Partia
Drought Tolerance	Good
Mature Height	40-60 Fee
Mature Width	20-30 Fee
Fall Color	Rec
Shipping Restriction	AZ



Growing Zones 3-9

